# THE CONTROLOGY OF THE CONTROL OF THE

Designed Specifically for Select Brother Sewing & Quilting Machines



83 A .

# THE Ultimate Accessory with Virtually Unlimited Creative Options

THE Dream Quilt System is a family of quilting accessories that will revolutionize the way you quilt. Build your ideal Dream Quilt System by pairing your compatible machine with a guilt frame and automation software. Enhance your experience further by including additional add-ons for the ultimate guilting experience.

## Open an exciting new world of embellishment and creativity.

## • Thread Painting

Unleash your inner artist! THE Dream Fabric Frame is the perfect canvas for painting and drawing with thread. Add dimension and texture with ease.

## Free-Motion Couching

Using the optional couching foot specific to your machine, embellish garment pieces, wall hangings, upholstery and guilts. Simply insert the cording or yarn of your choice into the couching foot and stitch away!

## Quilting


With a large workspace and free-motion features, you no longer need to constantly move your fabric. The machine does the work as you move it across the fabric, zone-to-zone.

## • Appliqué

Apply free-motion stitching to your appliqué pieces to create a unique design. Simply adhere fabric pieces in place with double-sided fusible web and stitch over the edges. Use a twin needle for a more decorative look.

## Needle Felting

Easily turn roving and wool yarns into artful embellishments. Add felting on top of embroidery, or felt a variety of fabrics without adding roving or wool, including Dupioni Silk, Cotton Flannel, and Polar Fleece.



# Build Your Dream Quilt System

# STEP ONE

**THE Dream Fabric** Frame or THE Dream Frame PRO.

Start with choosing

# STEP TWO

exciting new world

of quilting possibilities.

plus

or

Choose the compatible Brother machine that best fits your quilting needs. Open an



**THE Dream Fabric Frame** 





**THE Dream Motion Software** with Quilting Automation

## STEP THREE

Select your robotic software package. THE Dream Motion Software allows you to add automated guilting and pattern designs to your project.

## STEP FOUR

Add optional accessories that will help you create one-of-a-kind guilts, from small to large, traditional to modern. The opportunities are endless.

#### **THE Dream Frame PRO**

#### **THE Dream Quilter 15** DQLT15x<sup>\*</sup> 15" Mid-arm quilting machine

**THE Dream** 

**Motion Software** with Quilting Automation

# **THE Dream Fabric Frame**

## **THE Ultimate Accessory That Fits Virtually Anywhere**

THE Dream Fabric Frame, the original frame from Brother, designed with The Grace Company, is your key to unlocking the true potential of your advanced Brother sewing and guilting machine. Now you can make your workspace just about endless. THE Dream Fabric Frame paired with the SureStitch Stitch Regulator offers enhanced control during free-motion sewing. And when used with select Brother machines equipped with multi-function foot controller capabilities, you will enjoy built-in features such as thread cutting and single stitch sewing - all at your fingertips.

a.

## **Durable and Reliable**

c.

THE Dream Fabric Frame is relatively simple to assemble and is manufactured for durability and reliability. Constructed with tube steel and extruded aluminum, the frame has fully welded sides, offering increased frame strength. Now you have the peace of mind knowing you won't have to worry about shifting or rocking while you are creating your favorite project.

b.

### **Stitch Regulation**

The customized SureStitch Stitch Regulator provides regulated stitching and utilizes the machine's full stitch per minute range.

### **Multi-Function Foot Control Capabilities**

For Brother machines equipped with multi-function foot control capabilities, you can access features such as thread cutting, single stitch, and needle position up/down - at your fingertips with the SureStitch Stitch Regulator.



g.

The five big hooks under the frame are perfect for keeping your project off the floor.



just 3 x 5 feet

#### a. Smooth Gliding Carriage System

Your Brother machine easily fits on the smooth gliding carriage system. Simply place it on the frame's trolley system, lock it in place, and you're ready to go. The machine glides effortlessly with accurate movement, making it perfect for small, intricate stitching.

#### b. Fabric Hooks/Unique Fabric Management System

#### c. Sit or Stand with Height Adjustable Legs

Adjust to the perfect height - table height, standing height and a setting-in between - so you can create for hours in the position you prefer. Raise or lower in one-inch increments from 29" to 39".

#### d. Easy Grip Handles

Ergonomic placement of handles gives you effortless control of the machine. Unique handle mechanism allows the handles to be swung up and away to allow for easy bobbin exchange.

## e. Ratching Rails and Ratchet Wheel

The multi-rail directional-rolling creates even tension on both the width and depth simultaneously. Easily rotate the rails using the hand wheel, creating even tension on the surface of the fabric.

#### f. Floating Take-Up Fabric

The rail stays at a continuous height so you don't have to raise or adjust it when you move your fabric to a new position. The fabric floats above the frame, out of the way of the machine's arm, keeping your workspace free.

#### g. Fabric Management Clamps

Firmly secure your fabric into place on the rails. Simply find the groove in the rail, and then easily snap into place. The included unique bungee cord system makes securing even the smallest fabrics easy!

#### a. Smooth Gliding Carriage System

Your Brother machine easily fits on the smooth gliding carriage system. Simply place it on the frame's trolley system, lock it in place, and you're ready to go. The machine glides effortlessly with accurate movement, making it perfect for small intricate stitching.

#### b. Optional 2-foot Extension Kit

Expand your PRO frame to a maximum of 12-feet.

#### c. Height Adjustable Legs

Create for hours in the position you prefer, simply by raising or lowering the frame in one-inch increments from 38" to 50".

#### d. Easy Grip Handles

Ergonomic placement of handles gives you effortless control of the machine. Unique handle mechanism allows the handles to be swung up and away to allow for easy bobbin exchange.

#### e. Ratching Rails and Ratchet Wheel

The multi-rail directional-rolling creates even tension on both the width and depth simultaneously. Easily rotate the rails using the hand wheel, creating even tension on the surface of the fabric.

#### f. Leader Cloths Included

The leader cloths make it easy to quickly attach your fabric to the frame while keeping your quilt square properly loaded.

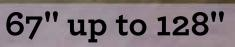


# **THE Dream Frame PRO** Building Your Dream Quilt System Just Went PRO

a.

THE Dream Frame PRO is the next generation to THE Dream Fabric Frame family. It will become the quilting frame of choice for home hobbyists, entrepreneurs, quilters and fabric embellishers everywhere. It is an innovative modular frame system that is available in either 10-foot or an expanded 12-foot width with the optional 2-foot extension kit. THE Dream Frame PRO frame is compatible with a vast number of domestic Brother machines, from small to large, and can also be adjusted to fit machines with throat spaces ranging from 8" to 15".







b.

## Innov-ís BQ2450 Quilting and Sewing Machine



Realize your dreams in a workspace over 10% bigger than most Brother machines!

- 561 stitches included (531 built-in, 30 on CD)
- 14 buttonhole styles
- 5 sewing lettering fonts

#### MuVit Digital Dual Feed

Powerfully feed fabric from the top and bottom. Allows you to sew precise, uniform stitches on a range of fabrics.

#### Automatic Height Adjuster (AHA) Feature

Helps ensure consistent stitch length on virtually any fabric thickness.

#### **Pivot Function**

Lightning-quick pivoting allows you to leave the needle and the presser foot up to turn perfect corners.

#### Automatic Needle Threader

Threading the needle is as easy as pressing a button.



#### a. 7" LCD Touch Screen Display

Provides the latest in LED back-lit technology for clear, bright, efficient viewing of all on-screen operations.

## b. Vibrant 10"

Runway Lighting 50% brighter than most Brother machines.

c. Two USB Ports For machine updates.

#### d. Foot Control Port

Connect to THE Dream Motion Quilting Automation Software or SureStitch Stitch Regulator via the foot control port.

#### e. Thread Sensors Upper and lower thread sensors

that alert you to check threads.

#### f. Speed Control

Variable speed control, fast or slow, the machine retains its full power.

#### **Bobbin Winding While Sewing**

The machine can multi-task by allowing you to wind bobbins for future use while sewing.

#### Up to 1,050 Stitches Per Minute

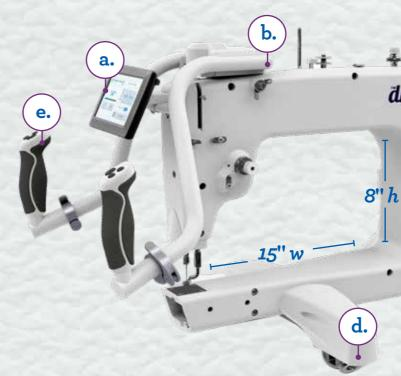
With up to 1,050 stitches per minute, you can create more pieces in less time.

#### Special Bundle Included

Quilters Bundle featuring a wide table, Open Toe Foot for MuVit, Stitch in the Ditch Dual Feed Foot, and a 2-spool thread stand.

Additional Accessories Included in Box

## **THE Dream Quilter 15x** 15" Needle to Arm Quilting Machine



## Freedom to quilt larger patterns or blocks with a 15" x 8" workspace.

Use the LCD touch screen display to set manual speed with preset options and to set your regulated, precise and cruise speeds!

#### Laser Stylus

Easy way to trace patterns or pantographs. Just attach the laser and position it to trace the desired pattern!

#### Built-in Bobbin Winder

A high-speed automatic bobbin winder is built into the machine, so refilling is a breeze!

#### Large M-Class Bobbin

Extend the time in-between each bobbin change with the large capacity M-class bobbin.

#### a. 5" LCD Touch Screen Display

Vibrant, easy to read screen can be adjusted to your viewing angle. Choose your baste length and manage your machine settings.

#### b. Accessory Ports

Plug in with the included laser stylus.

#### c. Dual Cones

Place a cone or spool of thread on each side of the machine.

#### d. SureTrack – Precision Dual Wheel Bearings

Helps increase the precision and accuracy of the machine while enhancing the overall quilting experience.

#### e. Custom Grip Handles: Exclusive to Brother!

Soft ergonomic handles designed to follow the contours and curves of your hands. Plus, they rotate, which allows for more control closer to the fabric surfaces!

### **Built-in Stitch Regulator**

For beautiful, precise and consistent stitches, this feature is available in three different stitching modes to give you maximum control over your guilting.

#### **Superior Stitching**

dream iller 15

Powerful motor that delivers up to 1,800 stitches per minute. Plus, select from four different stitch modes: Precise, Cruise, Manual and Baste.

#### **Easy Service Electronics**

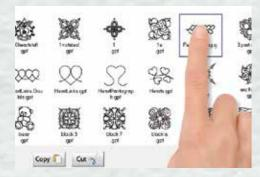
Updating software is easy and simple.



# **THE Dream Motion Quilting Automation Software**

THE Dream Motion Software allows for the ultimate quilting experience for all levels of quilters, from beginners to professionals. With an intuitive layout and easy-to-use features, you can create, design, edit your layout and guilt with absolute precision. Choose the software package that is right for you! Brother offers two software options to best suit your quilting automation needs. Select either THE Dream Motion Software or upgrade to THE Dream Motion PRO for added features.

## Powerful and simple to use! Choose the one that's right for you.



**From Pattern** Choose from the vast library of 200+ included pattern designs.



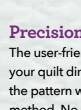


**To Quick Layout** Mirror or rotate patterns, or alternate patterns and rows with the touch of a finger! Place the patterns on your quilt the exact way you want.



To Quilt Automated quilting in your own home! THE Dream Motion Software controls your sewing machine to accurately stitch your quilt designs.







on your frame.







#### **THE Dream Motion Quilting Automation Software includes:**

#### **Robotics Automation**

Included motor plate and hardware to control your machine with computer quilting automation. You can easily switch between computer guided quilting and free-hand quilting on THE Dream Quilt System.

#### Library of Pattern Designs

Choose from the vast library of over 200 included patterns. Use these built-in patterns, or PRO users can create their own patterns. Import a wide variety of pattern file types from other programs. It's so easy to create unique patterns.

#### **Precision Sewing and Pattern Placement**

The user-friendly interface makes it easy to align your pattern in relation to your quilt directly on-screen, using up to eight different methods. Simply set the pattern with your machine and preview the pattern based on your method. No square ruler or complex math required.

#### **Two-Row Pantograph Design Layout**

Creating and editing pantographs is a breeze with PantoStacker. Alternate rows, sizing, and number of patterns can all be edited in a few simple clicks. PRO PantoStacker users can design a full quilt layout.

#### Zone-to-Zone Fabric Management **Exclusive to THE Dream Frame!**

When combined with THE Dream Fabric Frame, or THE Dream Frame PRO, you can work on any sized quilt seamlessly. Use the quilting automation software to manage a pattern continuously across and down the fabric



# **Quilting Automation Software**

Advanced features for a more professional finish to your quilting projects





#### **Extensive Patterns Library** Creative power right at your fingertips The included pattern library contains

over 200 patterns from which to choose. You can use these predefined patterns, or more advanced users can create their own or import patterns downloaded from other sources. Now you can replicate that dream pattern.



**Precise Placement Methods** Different placement methods for different pattern shapes

The user-friendly screen allows you to precisely align your pattern in relation to your quilt directly on-screen using seven different methods. You can physically set the pattern with the machine and then preview the output, based on your method. No square ruler or complex math required.



**Easy Pantograph Rows** Simplified pattern alignment

PantoStacker creates single rows or alternating, staggered double rows that can then be used to sew an entire quilt. Pick a mode, and, depending on access edition (PRO or Gold), you are given different levels of adjustment of the pantograph size, as well as the patterns inside the pantograph. Easily get perfect alignment without ever touching a yardstick!



#### **Pattern Design** Advanced pattern creation tools

Need more flexibility than the prebuilt designs? From simple lines to complex designs, there are numerous options for acheiving the optimum results. You can modify predefined patterns or start completely from scratch. With PatternCAD, the only limit is your imagination.



#### **Pattern Optimizer** Easily fix and clean up your work

Fix breaks in your pattern, adjust start/ stop points, and optimize all aspects of your design. Even see how it will stitch beforehand with the 'animate' feature. Confirm your stitches before you sew.



#### **Print Patterns** See it on paper before you stitch

**Quilt Layout** 

Quilt Block Layout

with QuiltCAD.

multiple pages.

## **PRO Gold Card Access**

Unlock the full potential of THE Dream Motion PRO software with Gold Club Access. Gain access to everything THE Dream Motion PRO has to offer. This Gold Club Card is a key that unlocks additional benefits and powerful features beyond THE Dream Motion PRO for one year.



#### Easy Border Design (Gold Access only)

#### Simple layout of borders

Use just about any pattern you have created to design a border for your guilt. As with other sections, there are different levels from simple border creation to advanced creation of sections and custom layout fitting. Complete your quilt by framing it like the work of art it is.



#### **Extend Your Reach** (Gold Access only)

#### You don't need a bigger machine

If you have a pattern that is bigger than your machine's throat, this is the section for you. Virtual Longarm will take your oversized pattern and break it up based on your individual throat size. You can create those large designs without having to calculate a grid. We do the hard work. so you don't have to.



If you want to design an entire guilt layout, there are some options that can only be covered in this section. If you want intricate layouts with different blocks throughout your quilt, look no further. Create beautiful masterpieces

You can choose to print a single pattern, the whole row, or the entire quilt from here. See how your quilt will look or even use it to trace directly onto your quilt for free-motion sewing. It's as simple as setting your pantograph to print across



#### **Trace Photographs**

Recreate your original photos or art

Import any photo on your system into PatternCAD and you can trace it to reproduce on your quilt. Simply click as many points as you wish to outline your image and use the design just as any other pattern. Beautiful portraits and stunning images are as easy as point, click, sew.



#### **Record Free-Motion** Complete control

Trace a pattern or have the software record your motion to sew or save for a later time. Start, edit, stop, re-record. This is the ultimate for designing your original work.



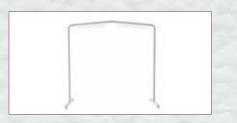
#### **Design with Fonts** (Gold Access only)

You can also create pantographs in the format of any font installed on your system. Simply pick a font, type what you wish to say, and save the pattern for insertion in any placement method you desire. Beautiful type layouts are sew easy!

G

# THE Dream Quilt System Family of Accessories

Get the most out of THE Dream Quilt System with accessories to enhance your experience. You may find more accessories by visiting www.brothersews.com.



**THE Dream Light Bar 5 (SAQCFLT52)** THE Dream Light Bar 5 is made to fit perfectly over quilting frames, sewing tables, or work areas as it is height adjustable.

For use with THE Dream Fabric Frame (SAQCF100/SAQCF100S)



#### THE Dream Frame PRO Moving Rail (SAQCFPRAIL)

Designed for THE Dream Frame PRO with THE Dream Quilter 15 mid-arm machine, the patented gliding take-up rail allows for up to 4" of additional quilting space. The optional moving rail automatically senses when THE Dream Quilter 15 is moved to the front of the frame and shifts the rail to the machine throat to allow for a full stroke. This will maximize your entire quilting area.


For use with THE Dream Frame PRO (SAQCFPRO1)



#### THE Dream Pattern Set (SAQCFPT1)

To help you make perfect patterns virtually every time, THE Dream Pattern Set guides your quilting machine through the template grooves as you move the carriage. There are eight patterns on each panel to really let you be as creative as you can be.

For use with THE Dream Fabric Frame (SAQCF100/ SAQCF100S), THE Dream Frame PRO (SAQCFPRO1)



**THE Dream Light Bar 10 (SAQCFLT102)** THE Dream Light Bar 10 is the perfect 10-foot wide lighting solution.

For use with THE Dream Frame PRO (SAQCFPRO1)



## THE Dream Frame PRO 2-Foot Extension Kit (SAQCF2EXT)

Expand THE Dream Frame PRO to 12-feet with this optional 2-foot Extension Kit so you can quilt even bigger projects! The Extension Kit includes height-adjustable legs, dual-wheel track for improved carriage motion.

For use with THE Dream Frame PRO (SAQCFPRO1)



#### THE Dream Quilter 15 Ruler Base (SAQCDRULER)

When you're planning to use rulers and templates on your Dream Quilter 15, THE Dream Quilter 15 Ruler Base is a must-have. It easily attaches to the bed of the DQLT15 beneath the fabric and provides a stable surface for quilting rulers when stitching.

For use with THE Dream Quilter 15 (DQLT15), THE Dream Quilter 15X (DQLT15X)



#### Rear Handle Bar Set (SAQCDRH1)

Work from the back of the machine on THE Dream Fabric Frame or THE Dream Frame PRO. The Rear Handle Bar Set features the same quick access controls as your regular quilting handles. This is a great accessory to pair with THE Dream Pattern Set, templates used at the back of the frame.

For use with THE Dream Quilter 15 (DQLT15), THE Dream Quilter 15X (DQLT15X)

#### 3-Piece Hopping Foot Set (SAQCD3FTKIT)



Comes with a Ruler Foot for use with rulers and guides when you quilt, an Open Toe Foot to see where your needle is at all times, and a Micro-Stippling Foot which allows you to quilt in more detail.

For use with THE Dream Quilter 15 (DQLT15), THE Dream Quilter 15S (DQLT15S), and THE Dream Quilter 15X (DQLT15X)

ORGAN

NEEDLES

10...

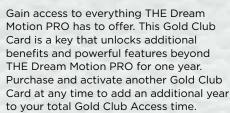
NEEDLE CO.

#### THE Dream Motion PRO Software UPGRADE (SAQCDMUPG)

Professional power right at your fingertips! Upgrade THE Dream Motion original software for maximum control of pattern creation and more automated quilting features.

For use with THE Dream Motion Software (SAQCFDM)

#### THE Dream Motion PRO Gold Club Access



For use with THE Dream Motion PRO Software (SAQCFDMPRO)

#### Quilt Needles - 100 pack (10 x 10) (SAQLT9014)

Perfect for quilting and patchwork. These quilt machine needles allow you to easily penetrate the fabric. They also help in preventing skipped stitches.

For use with Innov-ís VQ2400, Innov-ís BQ2450, and all domestic Brother quilting machines.





#### Stitch Regulator and Upper Carriage Kit (SAQFCSRKIT)

The SureStitch Stitch Regulator and Upper Carriage Kit allows compatible domestic Brother machines to glide effortlessly on the frame with consistent regulated stitching.

For use with THE Dream Fabric Frame (SAQCF100/ SAQCF100S), THE Dream Frame PRO (SAQCFPRO1), Innov-ís VQ2400, Innov-ís BQ2450 and other compatible domestic Brother Quilting Machines



#### THE Dream Fabric Frame Starter Kit (SAQCFSK1)

The Starter Kit comes with top and bottom fabric with batting, 10-pack of quilting needles and four spools of cotton quilting thread.

For use with THE Dream Fabric Frame (SAQCF100/SAQCF100S)



#### 10 Quilting Needles Size 18-110 (SAQCD1810)

A heavy, universal needle, the 18/110 is good for use on leather, vinyl and heavy-weight materials.

For use with THE Dream Quilter 15 (DQLT15), THE Dream Quilter 15S (DQLT15S), THE Dream Quilter 15X (DQLT15X)



#### 10 Quilting Needles Size 16-100 (SAQCD1610)

Also universal, the 16/100 sized needle is best for knits, elastics and stretch fabrics.

For use with THE Dream Quilter 15 (DQLT15), THE Dream Quilter 15S (DQLT15S), THE Dream Quilter 15X (DQLT15X)



#### 10 M Class Aluminum Bobbins (SAQCDMBB)

M-Class bobbins hold more thread than a standard bobbin which helps reduce bobbin changes. Made of high-quality aluminum.

For use with THE Dream Quilter 15 (DQLT15), THE Dream Quilter 15S (DQLT15S), THE Dream Quilter 15X (DQLT15X)

For more information, call 1-800-4-A-BROTHER or visit http://dreamquilt.brother-usa.com





All images are for illustrative purposes. All specifications subject to change. ©2019 Brother International Corporation.

