

docking point

corner knife correction

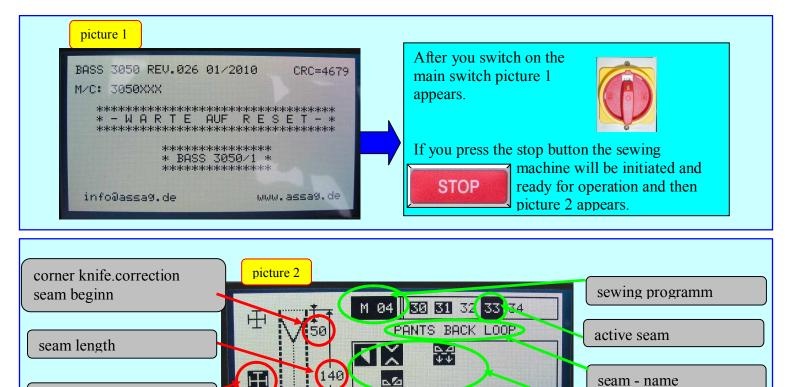
brief instruction BASS 3050

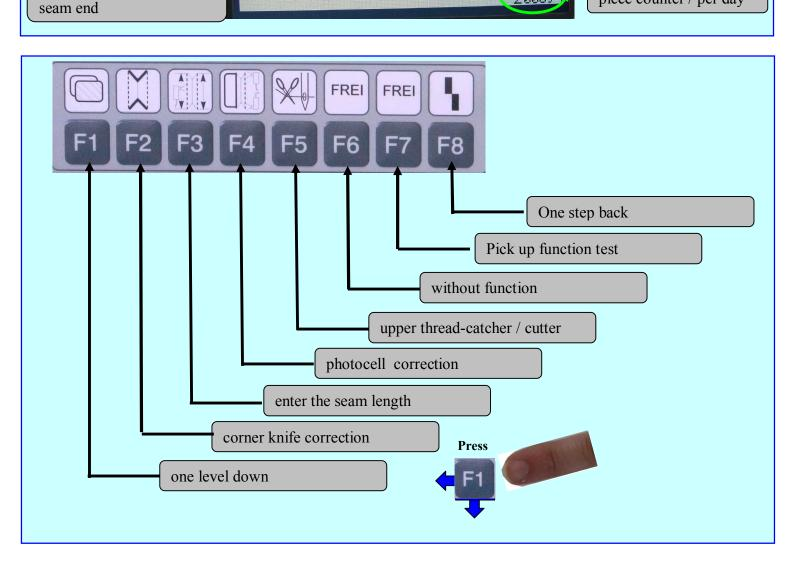


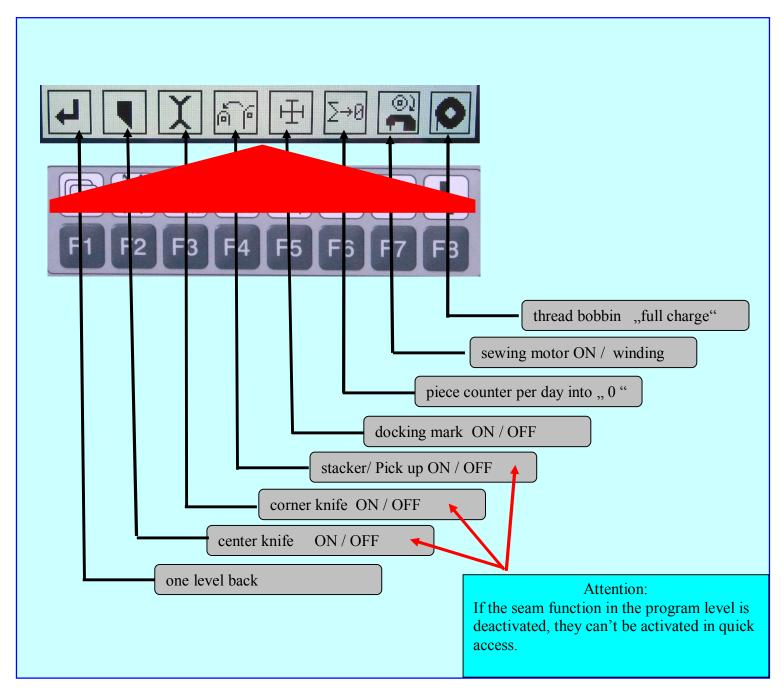
active seam function

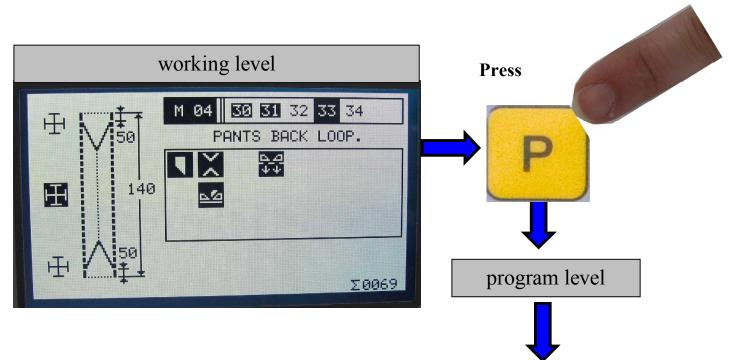
piece counter / per day

Σ0069










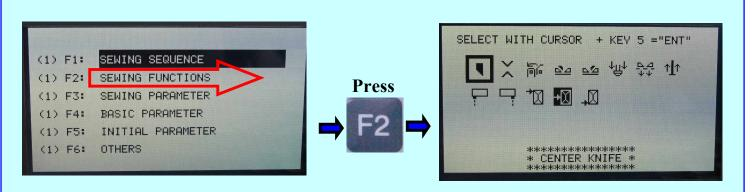
level (1) sewing sequence






F1 sewing sequence: There you can put different seams together into one sewing program.

level (1) sewing functions



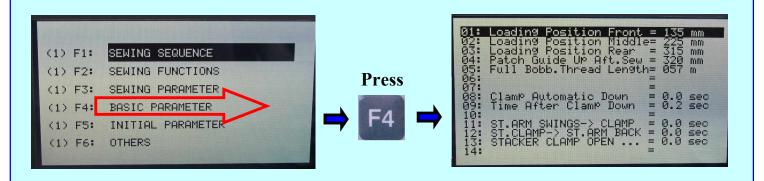
F2 sewing functions: There you can switch the different additional options from the current chosen seam on or off. The symbols which are deposed in black are in the current sewing in function.

level (1) sewing parameter



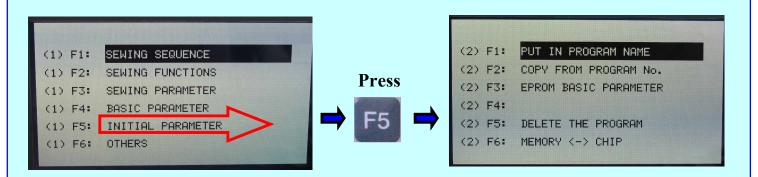
F3 sewing parameter: Sewing parameter give values which are effective in the current activated seam. If changes will be made, they have no effect on the other seams.

level (1) basic parameter

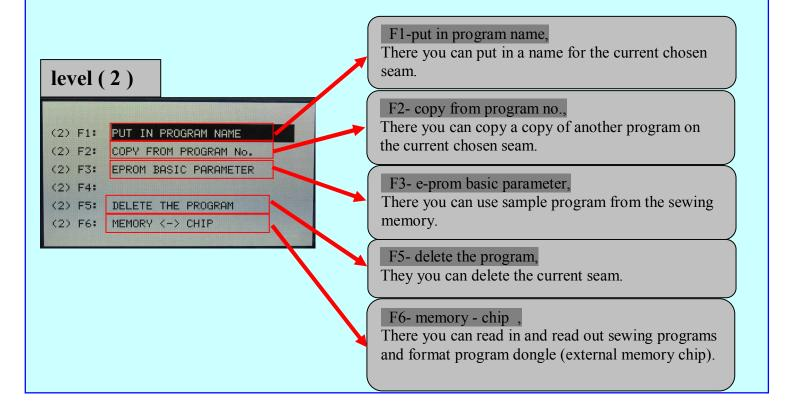


F4 basic parameter: Basic parameter give values which are effective in all seams. If changes will be made, they have effect on all the other seams.

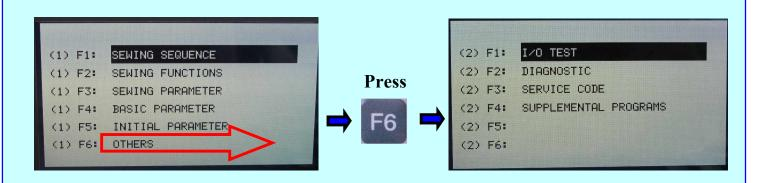
level (1) init parameter



F5 init parameter: In the level init parameter different functions can be executed.

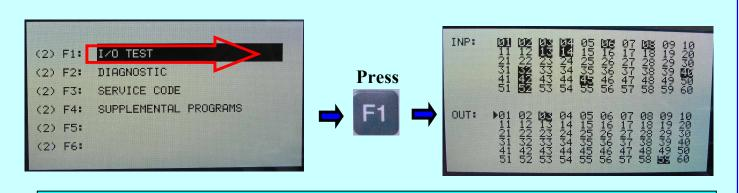


level (1) other



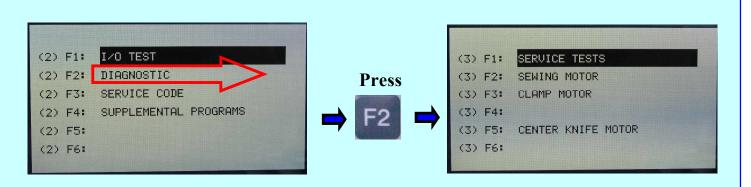
F6 other: On button F6 there are more functions and tests deposed, which supports to localize the malfunctions.

level (2) I/O test

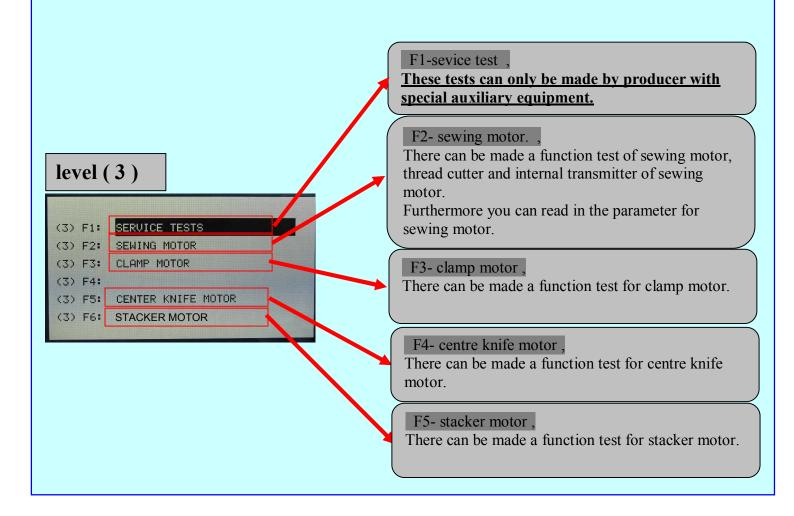


F1 I/O test: With the I/O test, you can check the inputs (switch and photocell) and also the outputs (valve).

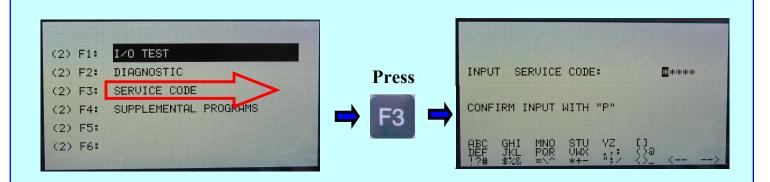
level (2) diagnostic



F2 diagnostic: Behind the level there are diagnostic programs which serve for localization of malfunctions.



level (2) | service code

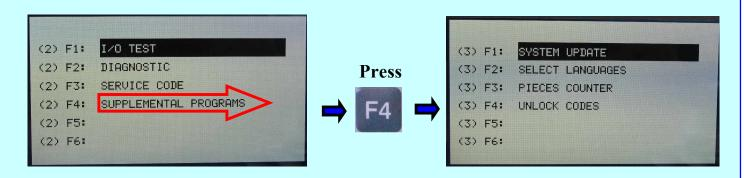


F3 service code:

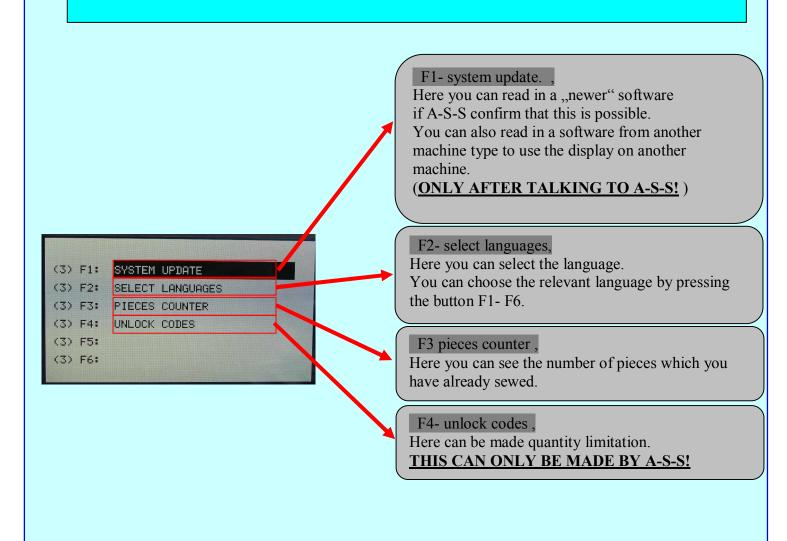
With the service code you can unlock or lock different user levels.

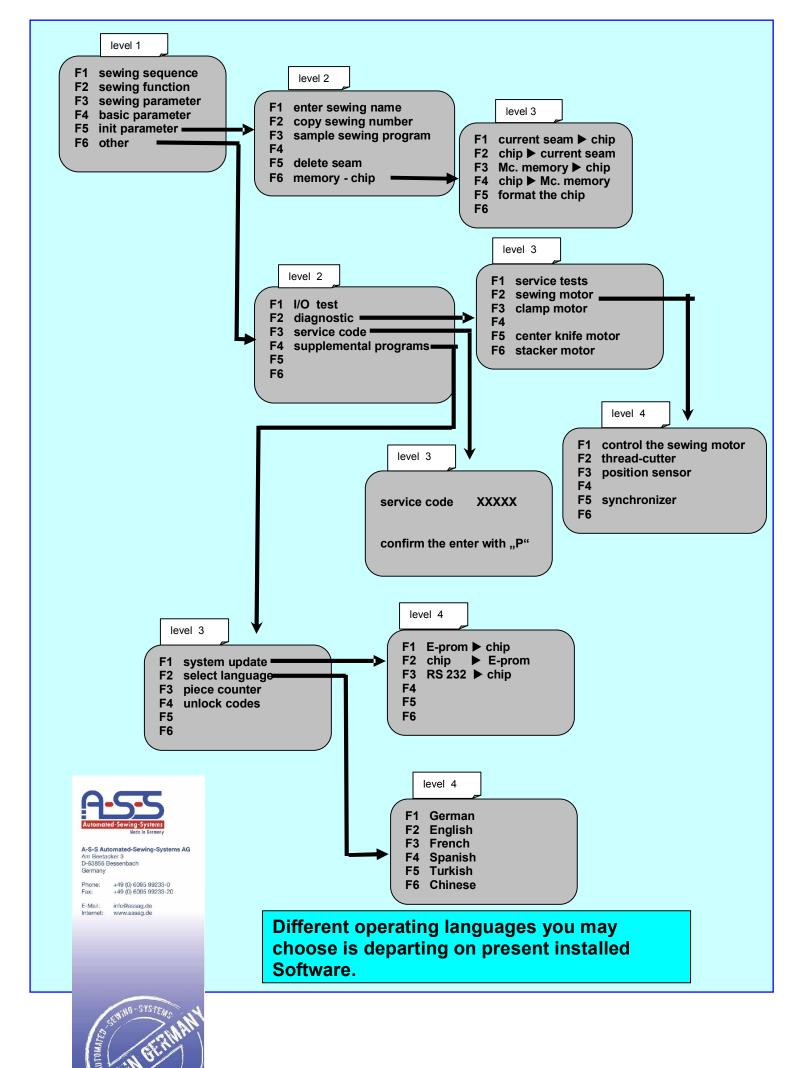
- without code you can't change the sewing programs.
- with code "99160" you can change the parameters and activate all test programs.
- with code "____" you can make software updates and such tests which can be made <u>only by specialized staff.</u>
 (in case of need please contact A-S-S and ask for this code!)

level (2) | supplemental programs



F4 supplemental programs: With supplemental programs you can make updates and quantity limitation, select languages and count pieces.

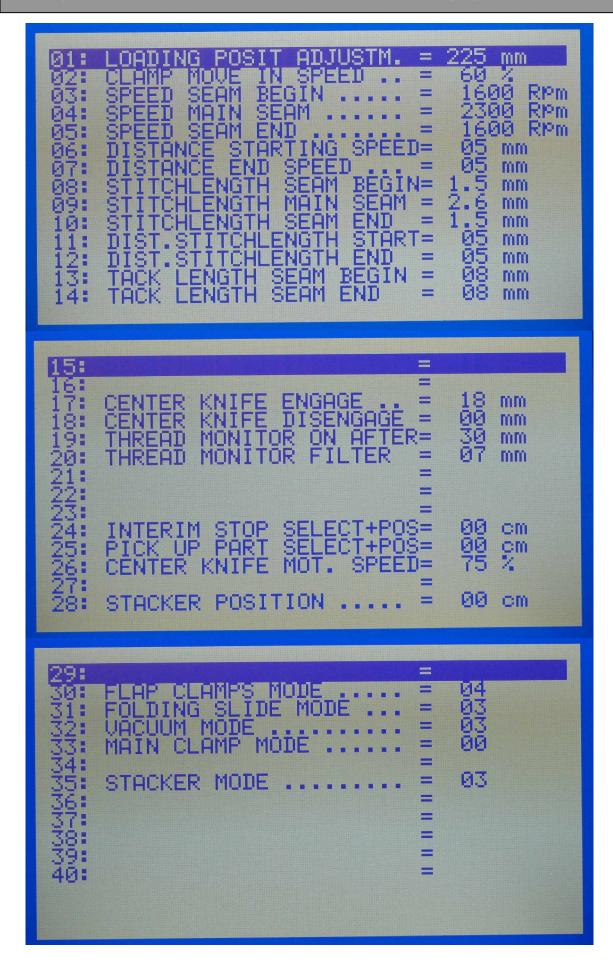




Basic-Parameter list BASS 3050


```
Loading Position
                                                           135
                                           Front =
                                                                   mm
        Loading Position Middle=
Loading Position Rear =
02:
03:
        Loading
                                                                   mm
                                                                   mm
        Patch Guide UP Aft.Sew =
Full Bobb.Thread Length=
04:
05:
06:
                                                                   mm
                                                                   m
07:
08:
09:
                                                           0.0
        Clamp Automatic Down
                                                                  sec
        Time After Clamp Down
 10:
11:
12:
13:
14:
        ST.ARM SWINGS-> CLAMP
ST.CLAMP-> ST.ARM BACK
STACKER CLAMP OPEN ...
                                                           0.0
                                                                   sec
                                                       = 0.0
                                                                   sec
15:
16:
17:
                                                       = 0.2
        Carriage Return .....
                                                                   sec
1189012345678
1222222222
                                                       =0.15
        Thread Pickup Release
Thread Clamp Duration
                                                                   sec
                                                       =0.04
                                                                   sec
        Needle Thread Trim Pos =0.07 sec
Durat.Needle Trim Knife=0.14 sec
Durat.Sec Tab Cut. Dist. = 154 mm
        Carriage Tab Cut Dist.
Carriage Speed Tab Cut
Tab Knife Start ....
Tab Knife Cutting Time
                                                             50
18
                                                                   mm
                                                           0.2
0.4
                                                                   sec
        Clamps up ..........
Pick Up Work Piece ...
                                                                   sec
                                                       =
29
3333334567890
                                                       =
                                                             99
                                                                   %
        Carriage Speed .....
Sequence In Step ....
Bobb.Thrd.Photoc.On/Of
                                                             01
        Trimming Speed .... =
Trimming Posit (00.59)=
Bobbin Trimm. Duration =
                                                             300 RPm
                                                             00 min
                                                      =0.
                                                                   sec
                                                             99
        Second Photocell .....
```

Seam-Parameter list BASS 3050









X2	Functional role	Signal/ black	+ 24 V / brown 21 - 25	GND blue 14 - 20
S2	clamp 0-position	Pin 02	Pin 21-25	Pin 14-20
S7	folder down	Pin 04	Pin 21-25	Pin 14-20
S15	photocell flap	Pin 11	Pin 21-25	Pin 14-20
S20	foot switch	Pin 06		Pin 14-20

K3 Functional role	Signal/	+ 24 V / brown	
	i diletional fole	white	14 - 25
Y01	thread cutter	Pin 01	Pin 14-25
Y02	thread catcher	Pin 02	Pin 14-25
Y03	thread movable	Pin 03	Pin 14-25
Y04	center knife down	Pin 04	Pin 14-25
Y05	center knife lock to cut	Pin 05	Pin 14-25
Y06	folder down	Pin 06	Pin 14-25
Y07	folder up	Pin 07	Pin 14-25
Y08	dart stretcher	Pin 08	Pin 14-25
Y09	vacuum	Pin 09	Pin 14-25
Y11	stacker (pan bar)	Pin 10	Pin 14-25
Y13	corner knife (seam begin)	Pin 11	Pin 14-25
Y14	corner knife (seam end)	Pin 12	Pin 14-25

13	2
1	
OUTPUT2	
V12 X4	200000000000000000000000000000000000000
8 –	1

X4	Functional role	Signal/ white	+ 24 V / brown 09 - 15
Y18	flap clamp right	Pin 01	Pin 09-15
Y19	flap clamp left	Pin 02	Pin 09-15
Y20	folding slide left+right	Pin 03	Pin 09-15
Y22	mainclamp right	Pin 05	Pin 09-15
Y23	mainclamp left	Pin 06	Pin 09-15
Y24	mainclamp pressure supply	Pin 07	Pin 09-15
Y58	fabric clamp pick up	Pin 08	Pin 09-15